Maine Charter School Commission



ANNUAL MONITORING REPORT 2019-2020

January 2021

The Maine State Charter School Commission will provide thoughtful stewardship in authorizing and monitoring public charter schools consistent with State statutes to create unique, high-quality learning options for Maine students.

MeVA Annual Monitoring Report – Approved 1/12/21

January 2021

In summer 2020, after Maine Virtual Academy's new 5-year charter contract was finalized and signed, the Maine Charter School Commission Review Team reviewed additional data provided by the Maine Virtual Academy. Information gathered from documents was used to determine the extent to which the school has met its contracted performance targets. This report addresses the school's performance relative to the performance framework.

In March of 2020, due to the COVID-19 virus, the school year was abruptly interrupted by the need for schools to close their facilities and continue the remainder of the school year via remote instruction. The Maine Charter School Commission realizes that these months were stressful and difficult for students, teachers, and families, and that the learning and assessments completed during this time were likely affected by the situation. The Maine Charter School Commission will take circumstances into consideration when reviewing data and making high-stakes decisions.

Commission Liaison to the School	Nichi Farnham
MCSC Executive Director	Bob Kautz
MCSC Director of Program Management	Gina Post
Consultant	Dr. Joe Mattos
Consultant	Joe Drago, CPA
MDOE Special Services	Dr. Roberta Lucas

School's Mission	Maine Virtual Academy's (MeVA) mission is to develop each student's full
	potential with learner-centered instruction, research-based curriculum
	and educational tools and resources to provide a high-quality learning
	experience for grade 7-12 students who are in need of alternative
	educational options. MeVA will develop an Individualized Learning Plan
	(ILP) with specific learning goals to meet each student's needs.
School's Vision	MeVA will be a leading 21st century public charter school in Maine and
	will improve student learning outcomes through individualized
	instruction, as evidenced by student academic proficiency, student
	academic growth, post-secondary readiness, and the demonstration of
	21st century skills such as critical thinking, problem solving, and self-
	direction. MeVA will empower students to acquire the academic and life
	skills needed to succeed in post-secondary education and career
	opportunities. Our graduates will be prepared for college or other
	postsecondary career training opportunities.

Section 1: School Information

School Name	Maine Virtual Academy	
Address	6 East Chestnut Street, Suite 230, Augusta, ME 04330	

Governing Board

Board President	Amy Carlisle
Board Secretary	Peter Mills
Board Treasurer	Ed LeBlanc
Board Member	Donna Pelletier
Board Member	Kim Whitman

Administrative Team

Head of School	Dr. Melinda Browne
Special Education Administrator	Dr. Melinda Browne
Program Manager of Operations	Stephanie Emery
Academic Administrator	Donald Fournier

Year Opened	2015
Years in Operation	6
Number of Sending Districts*	Pending
Grades Served	7-12
Current Enrollment*	Pending
Students on Waiting List*	254

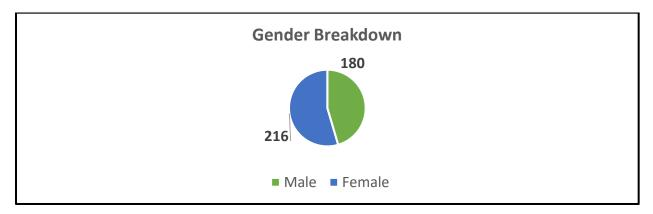
^{*}As of October 1, 2020, certified enrollment data

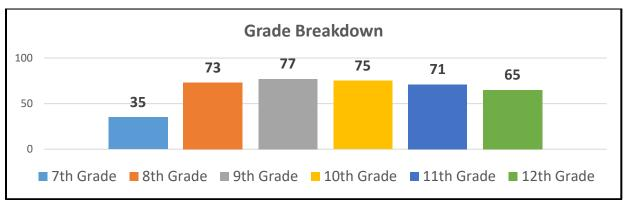
Section 2: Indicator Summary Table

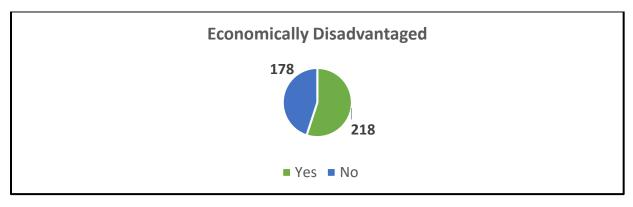
Indicator	Exceeds	Meets	Partially	Does Not	Other
			Meets	Meet	
Student Academic Proficiency (See	Page 6)				
Target 1					*
Target 2					*
Target 3					*
Student Academic Growth (See Pag	e 6)				
Target 1			Х		
Target 2			Х		
Target 3	Х				
Target 4	Х				
Achievement Gaps (See Page 7)					
Target 1					*
Target 2		Х			
Student Attendance (See Page 7)					
Target 1		Х			
Target 2		Х			
Target 3	Х				
Student Enrollment (See Page 8)					
Target 1		Х			
Target 2		Х			
Post-Secondary Readiness (See Pag	e 8)				
Target 1		Waiting on DOE			
Target 2		Waiting on DOE			
Target 3	Х				
Target 4	Х				
Financial Performance and Stability	(See Page 9)				
Target 1		Pending			
Target 2		Financial			
Target 3		Audit			
Governance Board Performance an	d Stewardship	(See Page 10)			
Target 1	Х				
Target 2		Х			
Adequacy of Facilities Management	t (See Page 10)			
Target 1		Х			
Target 2		Х			
School Social and Academic Climate	(See Page 11)			
Target 1		Х			
Target 2	Х				
Target 3		Х			
Target 4	Х				
Target 5		Х			
<u></u>		I.		1	

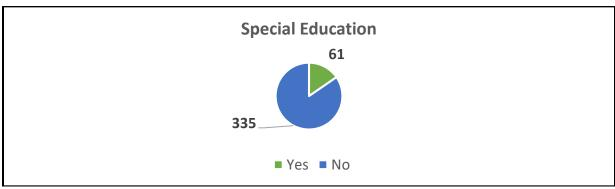
^{*}Due to COVID-19 and school facility closures, many assessments and evaluations were not given

Section 3: Demographics 2019-2020









Section 4: Student Academic Proficiency

Measure	Target	Results	
Percentage of students scoring in	At least 50% of students will	N/A: Due to the	NA
the meets and exceeds categories	meet or exceeds state	COVID-19 pandemic,	
of the MEA in ELA	expectations on the MEA in	the Maine Department	
	ELA.	of Education applied	
Percentage of students scoring in	At least 40% of students will	for, and received,	NA
the meets and exceeds categories	meet or exceeds state	waivers that eliminate	
of the MEA in math	expectations on the MEA in	state assessment	
	math.	requirements for this	
Percentage of students scoring in	At least 50% of students will	year.	NA
the meets and exceeds categories	meet or exceeds state		
of the MEA in science	expectations on the MEA in		
	science.		

Section 5: Student Academic Growth

Measure	Target	Results	
Students will show progress in	Students will show progress	73% of students	Partially Met
their learning through growth in	in their learning through	showed growth on	
their NWEA scores in ELA reading	growth in their NWEA RIT	NWEA scores from fall	
from fall to spring of each school	scores from fall to spring of	to spring.	
year.	each school year.		
Students will show progress in	Students will show progress	76% of students	Partially Met
their learning through growth in	in their learning through	showed growth on	
their NWEA scores in math from	growth in their NWEA RIT	NWEA scores from fall	
fall to spring of each school year.	scores from fall to spring of	to spring.	
	each school year.		
Growth on NWEA as measured by	School will meet goal of	83% of eligible	Exceeded
projected growth on MAP	70% of eligible ¹ students	students met their	
assessment	meeting their projected	projected growth on	
	growth on NWEA ELA	NWEA ELA reading	
	reading by the end of the	from fall to spring.	
	school year 2021–2022.		
Growth on NWEA as measured by	School will meet goal of	81.3% of eligible	Exceeded
projected growth on MAP	70% of eligible students will	students met their	
assessment	meet their projected	projected growth on	
	growth on NWEA math by	NWEA math from fall	
		to spring.	

¹ Eligible is defined as having both a fall and spring score for students in grades k-10

the end of the school year 2020-2021.	

Section 6: Achievement Gaps

Subgroups must have at least ten students to be reportable. Subgroups may not be combined to create a super-subgroup.

Measure	Target	Results	
Achievement gaps in proficiency between major subgroups on the Maine state assessment	The school will provide evidence of closing achievement gaps between major subgroups (EL, special education, gender, ED, 504, ethnic and racial minorities).	N/A: Due to the COVID-19 pandemic, the Maine Department of Education applied for, and received, waivers that eliminate state assessment requirements for this year.	NA
Achievement gaps in growth between major subgroups on the NWEA	The school will provide evidence of closing achievement gaps between major subgroups (EL, special education, gender, ED, 504, ethnic and racial minorities).	Subgroups are performing similarly to comparison groups	Met

Section 7: Student Attendance

Measure	Target	Results	5
Chronic absenteeism	Schools will have 10% or fewer	9% of students were	Met
	students classified as	chronically absent as	
	chronically absent on the last	of the last day of	
	day of school.	school.	
Average Daily Attendance	Schools will have an average	The average daily	Met
	daily attendance rate in grades	attendance rate was	
	pre-k – 8 of 93% or higher.	96.53%.	
Average Daily Attendance	Schools will have an average	The average daily	Exceeded
	daily attendance rate in grades	attendance rate was	
	9–12 of 91% or higher.	97.64%.	

Section 8: Student Enrollment

Measure	Target	Results	
Enrollment throughout the	85% or more of eligible	85% of eligible students	Met
school year	students enrolled on the last	enrolled on the last day	
	day of school will be the	of school were the same	
	same students who were	students who were	
	enrolled on state student	enrolled on state student	
	count day ²	count day.	
Recurrent enrollment from	85% or more of eligible	89% of eligible students	Met
one year to the next	students enrolled on the last	enrolled on the last day	
	day of school will have	of school completed an	
	completed an Intent to	Intent to reenroll form	
	reenroll form for the next	for the next school year	
	school year.		

Section 9: Post-Secondary Readiness

Measure	Target	Results	
4-year high school graduation	Schools will meet MDOE		*Awaiting DOE
rate (current cohort)	annual goal:		Release of Data
	2020 –87.74%		
5 and 6-year average high	Schools will meet MDOE		*Awaiting DOE
school graduation rate (previous	annual goal:		Release of Data
2 years' cohorts averaged)	2020 – 89.74%		
Of students in their graduating	At the end of their	100% of students in	Exceeded
year, percent participation in	graduating year, 70% of each	their graduating year	
post-secondary readiness	schools' eligible ³ students	participated in post-	
opportunities	will have participated in at	secondary readiness	
	least one post-secondary	opportunities.	
	activity such as (<u>and not</u>		
	<u>limited to)</u> college course,		
	Advanced Placement course,		
	certificate program, or		
	internship.		

² State student count day is October 1.

³ Students not excluded via IEP or other individual plan

^{*}Once data are released by the DOE and received by the Maine Charter School Commission, an addendum updating Post-Secondary Readiness (Targets 1 and 2) will be issued.

Success rate of students	70% of the school's students	100% of students	Exceeded
participating in post-secondary	who participated in at least	participating in post-	
readiness opportunities	one post-secondary activity	secondary readiness	
	such as (and not limited to)	opportunities were	
	college course, Advanced	successful.	
	Placement course, certificate		
	program, or internship will		
	complete it successfully ⁴ .		

Section 10: Financial Performance and Stability

Measure	Target	Results	
Near Term Measures	School evaluates its Near-	Near-Term Financial Health	*Pending
a) Current Ratio	Term Financial Health using	was reviewed by the	financial
b) Unrestricted Days Cash on	the Financial Performance and	Commission using the	audit
Hand	Stability outline provided by	Financial Performance and	
	the Commission.	Stability outline.	
Sustainability Measures	School evaluates its Financial	The Financial Sustainability	*Pending
a) Total Margin	Sustainability using the	was reviewed by the	financial
b) Debt to asset ratio	Financial Performance and	Commission using the	audit
	Stability outline provided by	Financial Performance and	
	the Commission.	Stability outline.	
The school has an annual	Unmodified opinion on	The Board has engaged a	*Pending
financial audit conducted.	[consolidated] financial	firm to conduct the FY20	financial
audit and management letter	statements: no material	financial audit of the school.	audit
are submitted to the	weaknesses, significant	The Audit Report and	
commission. audit has no	deficiencies or reportable	Management Letter will be	
material findings or	instances of noncompliance	reviewed.	
misstatements.	and other matters identified in		
	the other information		
	accompanying the auditor's		
	report on financial statements		
	or in the auditor's report on		
	internal control over financial		
	reporting and on compliance		
	and other matters.		

^{*}Once the FY20 financial audit is received and reviewed by the Maine Charter School Commission, an addendum updating Financial Performance and Sustainability will be issued.

⁴ Successfully is defined as a passing grade, meeting appropriate standards, or other clearly defined measure of success.

Section 11: Governance Board Performance and Stewardship

Measure	Target	Results	
Public Accountability:	The Governing Board will	The Governing Board	Exceeded
Transparent, responsive, and	hold a minimum of 6	held 12 meetings	
legally compliant Board	meetings per school year⁵.	during the school year.	
operation.			
Public Accountability:	Timely ⁶ publication of Board	Board meeting	Met
Transparent, responsive, and	meeting agenda and	agendas and minutes	
legally compliant Board	minutes upon approval.	were timely published.	
operation.			

Section 12: Adequacy of Facilities Management

Measure	Target	Results	
Meet Local and State	The school certifies that its	The school certified	Met
requirements	facility (or facilities) meet all	that its facility (or	
	local and state	facilities) meet all local	
	requirements for public	and state	
	school facilities.	requirements for	
		public school facilities.	
Capital Improvement Plan	The school has a current	The school has a	Met
	capital improvement plan	current capital	
	approved by its governing	improvement plan	
	board.	approved by its	
		governing board.	

Section 13: School Social and Academic Climate

Measure	Target	Results	
Reporting of behavior incidents	The school will follow the	The school reported	Met
	Maine DOE required	incidents of behavior	
	reporting for incidents of	as required by Maine	
	behavior.	DOE.	

⁵ A school year is July 1 – June 30

 $^{^{6}}$ Timely is defined as posting agenda a minimum of 5 days before the meeting and for minutes, posting within 5 days of approval.

Panorama Survey- Family	40% of families will	60% of families	Exceeded
Participation	participate in the	participated in the	
	Panorama survey.	Panorama survey.	
Panorama Survey- Student	65% of eligible students	68% of eligible	Met
Participation	will participate in the	students participate in	
	Panorama survey. ⁷	the Panorama survey.	
Panorama Survey- Teacher/Staff	70% of teachers/staff will	100% of teachers/staff	Exceeded
Participation	participate in the	participated in the	
	Panorama survey.	Panorama survey.	
Panorama Survey	Annually, the school will	The school reviewed	Met
	review its spring	its Panorama	
	Panorama Education	Education survey	
	results and develop an	results and developed	
	action plan for the	an action plan to	
	following school year to	address areas for	
	address areas for	continued	
	continued improvement.	improvement and	
	Plan and outcome will be	submitted the plan to	
	submitted to the	the Commission in	
	Commission in September.	September 2019 as	
		required.	

Section 14: Mission and Vision Implementation Evidence and Results

(See Page 2 for School's Mission and Vision)

The 2019-20 school year provided an opportunity to demonstrate the continuity and value of (secondary) virtual education by successfully implementing its mission and vision during the public health crisis (COVID-19). MEVA operated in accordance with its school calendar, academic schedule, and grading schemes, despite the significant disruptions. Specific evidence includes the following:

- MEVA administered the spring NWEAs and achieved strong growth performance results.
- MEVA administered the Spring 2020 Panorama Survey and achieved strong participation.
- MEVA conducted monthly governing board meetings and posted agendas and minutes as scheduled.
- MEVA improved its student attendance and retention.

⁷ Students in grades 3 and up are eligible to participate in the Panorama Education surveys.

Section 15: Commendations and Considerations

Commendations

- MEVA reported that 100% of students in their graduating year participated in postsecondary opportunities.
- MEVA reported that enrollment throughout the year, as well as recurrent enrollment from one year to the next, both were at 85% or higher.
- On the NWEA, 83% of eligible students met the projected RIT growth in ELA and 81.3% of eligible students met the projected RIT growth in math, which exceeded the 70% target.
- There was a high rate of participation by all groups in the Panorama education survey.

Considerations

- MEVA should continue to address and improve average daily attendance rates.
- MEVA should closely review the Plimpton Graduate Study Report to identify areas of improvement; for example: career and/or college readiness, career development curriculum and post-graduate career guidance, and mastery of high standards for graduation.
- MEVA should review and address the recommendations presented in its 2020 External Evaluation Report.